# **FINISHES**



15 BOLAND • DURBANVILLE

# **DOORS**

## **FRONT**



## **SCULLERY**



## **INTERNAL**

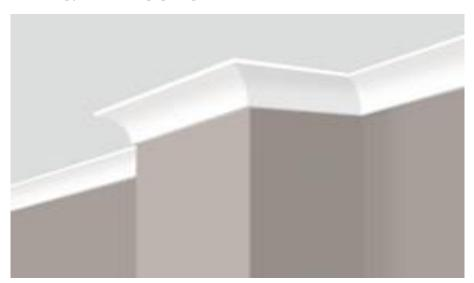


# CEILINGS DOOR HANDLES

#### **LIVING AREAS**




**BED- & BATHROOMS** 



**INTERNAL** 



FRONT DOOR



#### **KITCHEN**

#### **DEFY SLIMLINE - 600 STAINLESS STEEL**

# ELETTROMEC CHIMNEY EXTRACTOR STAINLESS STEEL





**DEFY 4 BURNER GAS - STAINLESS STEEL** 



#### LIGHTNING



Downlighters:
White or Satin Chrome:
Bedrooms, Entrance,
Dining, Kitchen
(As per sample: option 1white or 2-satin chrome)



Ceiling light:
Lounge, Covered Patio,
Scullery, Stairs (As per
sample)



Ceiling Light (Cheese Cake):
Bathrooms
(As per sample)



Pendant Lights at Kitchen Island (As per sample: option 1 or 2)

## FLOOR COVERING

**Ground Floor Internal/Bedrooms Option 1: Vinyl or Carpets** 



**Ground Floor Internal Option 2: Tiles 600 x 600 Porcelain** 





**PLUGPOINTS** 

#### **BATHROOMS**







Bathroom halfway tiled and shower in full (STD)

**Bathroom tiled in full (extra cost)** 

Bathrooms: From floor to ±1.5m high (level with window sills)

**STD** 

Tile to ceiling (extra cost)


Shower: Tile to ceiling (STD)

Mosaic's: Extra cost

#### **CUPBOARDS**

#### Option 1 (PVC wrap) or Option 2 (2mm Impact edging)

#### \*\*EXAMPLES\*\*





• See Specifications on different options

**Granite: (STD) Rustenburg** 

(Extra cost) Dura Quartz Sterling White, Pebble White, Atlantic White, Storm, Mocca







